

This document displays data about the 2018-19 California Community College Transfer Entitlement Cal Grant A and B new paid recipients. Total Transfer Entitlement new paid recipients: 14,519 It also includes data on the offered awardees selected for institutions to verify that students met the program's eligibility requirements.

CAL GRANT A&B

Transfer Entitlement Program

In 2018-19, Transfer Entitlement Cal Grant A awards paid tuition and mandatory systemwide fees of up to \$12,570. Transfer Entitlement Cal Grant B awards paid \$1,672 in living expenses plus tuition and systemwide fees of up to \$12,570.

Senate Bill 1644 (Chapter 403, Statutes of 2000) guarantees a Transfer Entitlement Cal Grant A or B award to every student who: graduated from a California high school or its equivalent after June 30, 2000, was a California resident at the time of high school graduation, transfers to a qualifying baccalaureatedegree granting institution from a California Community College during the award year, is under the age of 28 at the time of the transfer, has a Community College GPA of at least 2.4, and has financial need as defined in California Education Code 69432.9.

Applicants who attended a California Community College in the 2016-17 academic year, and were otherwise eligible, qualified for a 2018-19 Transfer Entitlement Cal Grant award. Also, Dream Act students who met AB 540 criteria were eligible to apply for Transfer Entitlement Cal Grant awards, as authorized by Chapter 604, Statutes of 2011.

The data in this report reflect the 2018-19 Transfer Entitlement Cal Grant A and B new paid recipients. Paid Recipients are those who applied for a Transfer Entitlement Cal Grant award, met statutory requirements and were offered awards, attended Cal Grant partici-

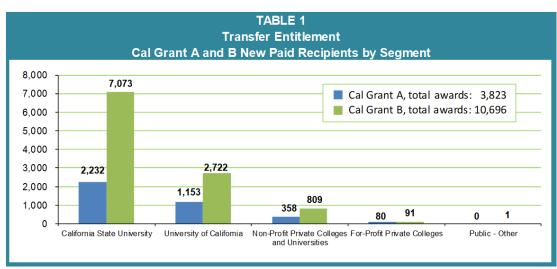
pating institutions, and received payment.

For 2018-19, 30,656 students were offered a preliminary Transfer Entitlement Cal Grant A and B awards, of which 17,026 provided confirmation of meeting the eligibility requirements. Over 85%, or 14,519 of 17,026, actually used their awards and became Paid Recipients, including 3,823 in the Transfer Entitlement Cal Grant A program and 10,696 in the Transfer Entitlement Cal Grant B program.

Some items of note include:

- Over 88% (3,385 of 3,823) of Paid Recipients in the Transfer Entitlement Cal Grant
 A program attended the University of
 California (UC) and the California State
 University (CSU) (Table 1, p. 1).
- Over 66% (7,073 of 10,696) of Paid Recipients in the Transfer Entitlement Cal Grant
 B program attended the California State
 University (CSU), and CSU had more than
 twice as many Transfer Entitlement Cal
 Grant B Paid Recipients as UC (Table 1, p.
 1).
- 7,062 or 66%, of the 10,696 Entitlement Cal Grant B Paid Recipients had incomes of less than \$24,000 (Table 9, p. 3). The maximum family income for a Cal Grant B in 2018-19 is \$62,800.

This report also includes data on new and renewal offered awardees selected for verification by the institutions.



EntitlementCal Grant



Cal Grant A awards provide for full systemwide fees at the California State University (\$5,742) and the University of California (\$12,570), as well as tuition support at independent four-year California colleges and universities (\$9,084), private forprofit institutions accredited by the Western Association of Schools and Colleges (\$8,056), and private career colleges (\$4,000). The following charts include data on Transfer Entitlement Cal Grant A new paid recipients by: school segment, GPA, income, and age.

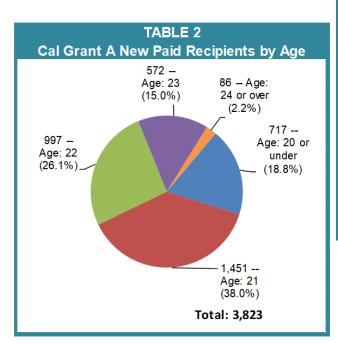
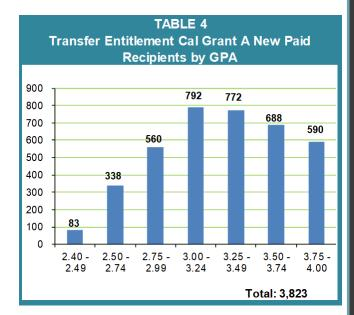
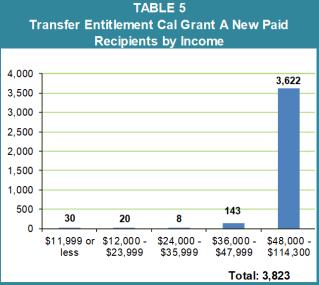


TABLE 3 Cal Grant A Average Parental Assets by Segment*

| School Segment | Assets |
|--|---------|
| University of California | \$3,023 |
| California State University | \$2,101 |
| Non-Profit Private Colleges and Universities | \$3,713 |
| For-Profit Private Colleges | \$3,649 |

* Assets do not include the primary residence or retirement plans; 97 percent of new paid recipients are dependent.





Some items of note on Cal Grant A include:

- Out of 3,823 Transfer Entitlement Cal Grant A recipients in 2018-19, 3,737 (97.8%) were under 24 years of age, compared to 52.9% of Cal Grant B recipients (Table 2, p. 2; Table 6, p. 3). As a result, 3% of Cal Grant A recipients were independent compared to 51% of Cal Grant B recipients (Table 3, p. 2; Table 7a, p. 3).
- Over 74% of Cal Grant A recipients had a community college GPA of at least 3.0, compare to over 66% of Cal Grant B recipients (Table 4, p. 2; Table 8, p. 3). This is despite the fact that the GPA requirement is the same for A and B for Transfer Entitlement applicants: 2.40.

Entitlement Cal Grant

Cal Grant B awards provide up to \$1,672 for books and living expenses in addition to helping pay for tuition and fees at public and independent four-year colleges or other qualifying schools at the same level as the Cal Grant A award. The following charts include data on Transfer Entitlement Cal Grant A new paid recipients by: school segment, GPA, income, and age.

TABLE 6 Cal Grant B New Paid Recipients by Age 5.034 -750 --Age: 24 or Age: 20 or over under (47.1%)(7.0%)1 771 --Age: 21 (16.6%)1,365 -Age: 23 1.776 -(12.8%)Age: 22 (16.6%) Total: 10,696

Some items of note on Cal Grant B include:

- Out of 10,696 Transfer Entitlement Cal Grant B recipients in 2018-19, 5,662 (52.9%) were under 24 years of age, compared to 97.8% of Cal Grant A recipients (Table 6, p. 3; Table 2, p. 2). As a result, 51% of Cal Grant B recipients were independent compared to 3% of Cal Grant A recipients (Table 7a, p. 3; Table 3, p. 2).
- Over 66% of Cal Grant B recipients had a community college GPA of at least 3.0, compared to over 74% of Cal Grant A recipients (Table 8, p. 3; Table 4, p. 2). This is despite the fact that the GPA requirement is the same for A and B for Transfer Entitlement applicants: 2.40.
- 7,062 of 10,696 (66%) Cal Grant B recipients had a family income below \$24,000.

TABLE 7a Cal Grant B Average Parental Assets by Segment*

| School Segment | Assets |
|--|---------|
| University of California | \$1,075 |
| California State University | \$626 |
| Non-Profit Private Colleges and Universities | \$962 |
| For-Profit Private Colleges | \$1,595 |

^{*} Assets do not include the primary residence or retirement plans; 49 percent of new paid recipients are dependent.

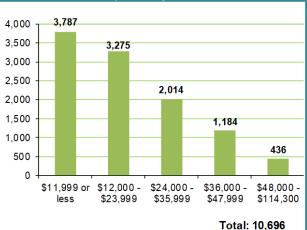
TABLE 7b Cal Grant B Average Student Assets by Segment

| School Segment | Assets |
|--|--------|
| University of California | \$336 |
| California State University | \$232 |
| Non-Profit Private Colleges and Universities | \$275 |
| For-Profit Private Colleges | \$507 |

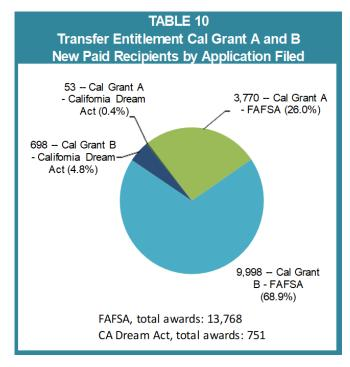
TABLE 8 Transfer Entitlement Cal Grant B New Paid Recipients by GPA



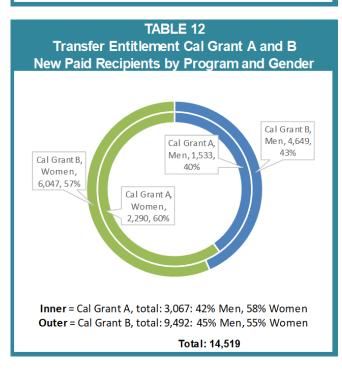
TABLE 9 Transfer Entitlement Cal Grant B New Paid Recipients by Income



About the New Paid Recipients



| TABLE 11 Typical New Paid Recipient | | | | |
|-------------------------------------|-----|----------|------|-------------|
| | Age | Income | GPA | Family Size |
| Cal Grant A | 21 | \$71,089 | 3.28 | 4.1 |
| Cal Grant B | 23 | \$19,251 | 3.18 | 2.6 |
| All (Cal Grant A & B) | 23 | \$32,901 | 3.21 | 3.0 |



About the Applicants

Applicants must meet multiple criteria to qualify. Submitting both the Free Application for Federal Student Aid (FAFSA) or the California Dream Act Application and the Cal Grant GPA Verification Form is the first step for students to be considered for a Transfer Entitlement Cal Grant award. For the 2018-19 award year, 30,656 met this first step and were sent a Preliminary Award letter along with a Transfer Entitlement Cal Grant Certification Form that they had to complete and return. The form included the following information:

- the month and year the student graduated from high school,
- the name of the high school and the city where it is located,
- the date the student became a resident of California,
- the name of the California Community College from which the student would be transferring during the 2018-19 award year, and
- the name of the school to which the student would be transferring during the 2018-19 award year.

Of the 30,656 applicants who received a Transfer Entitlement Cal Grant Certification Form, 21,715 returned the form. Of those 21,715 who returned the form, 17,026 met the qualifications for the Transfer Entitlement Cal Grant. 1,820 or 10.7 percent of the 17,026 were randomly selected for institutions to verify that they met the program's eligibility requirements.



CALIFORNIA STUDENT AID **COMMISSION**

California Student Aid Commission P.O. Box 419026 Rancho Cordova, CA 95741-9026 www.csac.ca.gov

The California Student Aid Commission is the state principal agency responsible for administering financial aid programs for students attending public and private universities, colleges, and vocational schools in California. The financial aid programs include the Cal Grant program, the Chafee Grant Program and several targeted state scholarship and loan assumption programs. The Commission also administers financial aid awareness and outreach programs, such as CalSOAP and Cash for College, in collaboration with business, private industry and communitybased organizations.

New and Renewal Transfer Entitlement Cal Grants Selected for Verification

Assembly Bill 840 (Chapter 43, Statutes of 2006) requires new Transfer Entitlement offered awardees to provide confirmation of meeting eligibility requirements. This bill also requires at least 10 percent of the new and renewal awards be randomly selected for campus-level verification that the offered awardees meet the program's eligibility requirements before disbursing funds.

In the 2018-19 award year, 12,088 renewal offered awardees continue to be eligible for payment. Of the 2,379 renewal offered awardees who were not previously verified, 281 or 10.6 percent, were randomly selected for institutions to verify in the 2018-19 award year that they met the program's eligibility requirements.

| IABLE 11 | | |
|---|--|--|
| Selected New Cal Grant A and B Offered Awardees | | |
| by School Segment and Verification Status | | |

| by School Segment and Verification Status | | |
|---|----------|------|
| University of California | | |
| Verified and Eligible for Payment | 417 | 93% |
| Verified and Ineligible | 1 | 1% |
| Withdrawn | 29 | 6% |
| Total Selected for Verification | 447 | 100% |
| California State University | | |
| Verified and Eligible for Payment | 878 | 80% |
| Verified and Ineligible | 54 | 5% |
| Withdrawn | 166 | 15% |
| Total Selected for Verification | 1,098 | 100% |
| Non-Profit Private Colleges and Unive | ersities | |
| Verified and Eligible for Payment | 152 | 85% |
| Verified and Ineligible | 1 | 1% |
| Withdrawn | 26 | 14% |
| Total Selected for Verification | 179 | 100% |
| For-Profit Private Colleges | | |
| Verified and Eligible for Payment | 53 | 85% |
| Verified and Ineligible | 1 | 2% |
| Withdrawn | 8 | 13% |
| Total Selected for Verification | 62 | 100% |

TABLE 13 Selected Renewal Cal Grant A and B Offered Awardees by School Segment and Verification Status

| Pending Verification | 0 | 09 |
|---|-----------------|-----------------|
| Verified and Ineligible | 1 | 179 |
| Verified and Eligible for Payment | 5 | 839 |
| For-Profit Private Colleges | | |
| Total Selected for Verification | 44 | 1009 |
| Pending Verification | 6 | 14° |
| Verified and Ineligible | 1 | 20 |
| Verified and Eligible for Payment | 37 | 84° |
| Total Selected for Verification Non-Profit Private Colleges and Univer | 185 ersities | 100% |
| Pending Verification | 39 | 21 ^c |
| Verified and Ineligible | 13 | 70 |
| Verified and Eligible for Payment | 133 | 72° |
| California State University | | |
| Total Selected for Verification | 45 | 1009 |
| Pending Verification | 6 | 139 |
| Verified and Ineligible | 1 | 20 |
| Verified and Eligible for Payment | 38 | 85° |

TABLE 12 Selected New Cal Grant A and B Offered Awardees by Verification Status

| 1,503 | 83% |
|-------|-----------|
| 58 | 3% |
| 254 | 14% |
| 1,815 | 100% |
| | 58 254 |

TABLE 14 Selected Renewal Cal Grant A and B Offered Awardees by Verification Status

| All Segments | | |
|-----------------------------------|-----|------|
| Verified and Eligible for Payment | 213 | 76% |
| Verified and Ineligible | 16 | 6% |
| Pending Verification | 51 | 18% |
| Total Selected for Verification | 280 | 100% |