

Cal Grant

Competitive Program

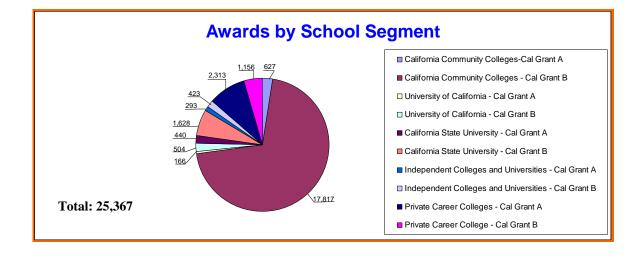
This document displays data about the 2008-09
Competitive Cal Grants awarded to recipients. It also includes data for students who filed their application on time and were financially eligible but did not receive an award (qualified non-recipients).

Under Senate Bill 1644 (Chapter 403, Statutes of 2000), California students who do not meet the eligibility criteria for an Entitlement Cal Grant award may compete for 22,500 Competitive Cal Grant awards. These awards are not guaranteed, as are the Entitlement Cal Grant awards. Competitive awards are limited to the statutory number.

Students apply for half of these grants (11,250) by the March 2 Cal Grant application deadline. The remaining grants (11,250) are required to be set aside for the September 2 application deadline for students attending a California Community College in the fall.

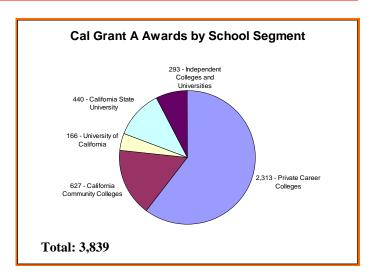
The document displays data from the 2008-09 Competitive Cal Grants awarded to students who applied by one or both deadlines and received awards or were financially eligible to receive an award (qualified non-recipients).

Typical Recipient			
	March 2 Deadline	September 2 Deadline	Both Deadlines
Age	31	29	30
Income	\$14,631	\$14,803	\$14,715
GPA	3.28	3.28	3.28
Family Size	2.9	3.0	2.9



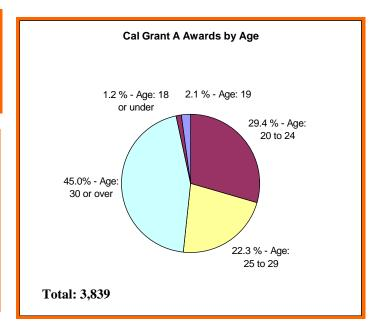
Competitive Cal Grant

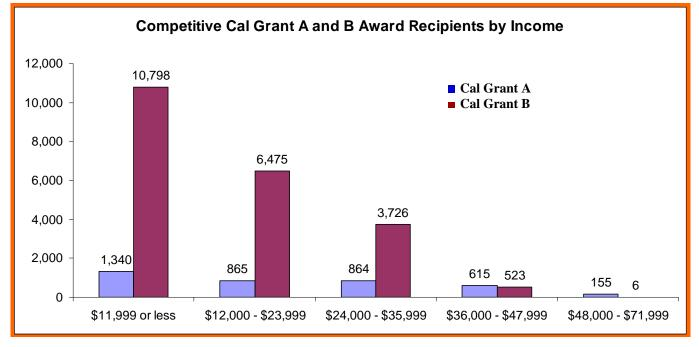
Award requirements include financial and basic eligibility and a minimum 3.0 high school grade point average (GPA) or a minimum 2.4 college GPA. Cal Grant A awards provide for full systemwide fees at the California State University and the University of California, as well as tuition support at independent California colleges and universities and private career colleges. Of these Cal Grant A awards, 3,430 were made for the March 2 deadline, while 11 percent, or 409 awards, were made for the September deadline.

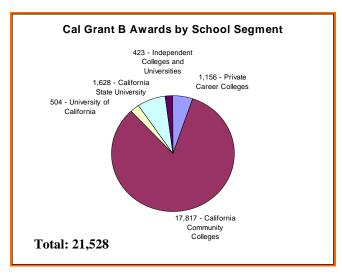


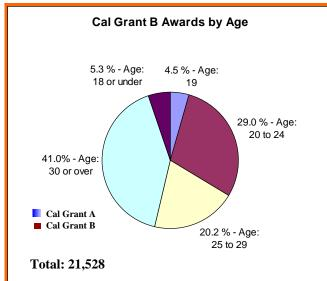
Cal Grant A Awards by Gender		
Men	1,004	26%
Women	2,835	74%
Total	3,839	100%

Average Student Assets by Segment*		
School Segment	Assets	
California Community Colleges	\$422	
University of California	\$499	
California State University	\$587	
Independent Colleges and Universities	\$627	
Private Career Colleges	\$308	
*79 percent of recipients are independent.		









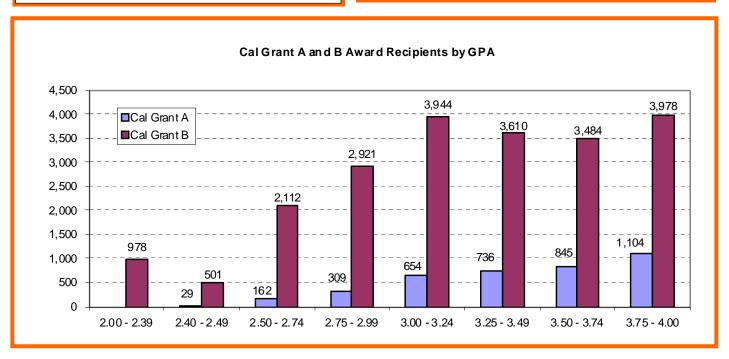
Competitive Cal Grant



Award requirements include financial and basic eligibility and a minimum 2.0 GPA. Cal Grant B awards provide up to \$1,551 for books and living expenses for first-year students. Beginning with the recipient's second year of attendance, Cal Grant B awards also help pay for tuition and fees at public or independent four-year colleges or other qualifying institutions. Of these Cal Grant B awards, 9,485 were made for the March 2 deadline, while 56 percent, or 12,043 awards, were made for the September deadline.

Cal Grant B Awards by Gender		
Men	5,737	27%
Women	15,791	73%
Total	21,528	100%

Average Student Assets by Segment*	
School Segment	Assets
California Community Colleges	\$178
University of California	\$539
California State University	\$321
Independent Colleges and Universities	\$367
Private Career Colleges	\$121
*75 percent of recipients are independent.	



CompetitiveCal Grant Qualified Non-Recipients

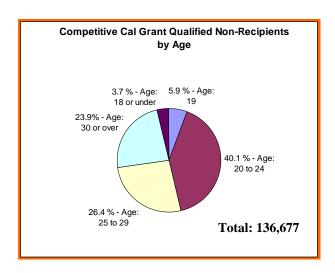
Applicants must meet multiple criteria to qualify. Submitting both the Free Application for Federal Student Aid and the Cal Grant GPA Verification Form is the first step for students to be considered for a Competitive Cal Grant. For 2008-09, 162,044 students were successful in meeting the financial and basic eligibility criteria. Additional eligibility criteria may include a disadvantaged high school experience, an orphan or ward of the court status and the size of the applicant's family relative to household income. About one out of six, or 16 percent, of the qualified students received awards. More than 136,600 qualified students remained unserved.

Average Student Assets by Segment*		
School Segment	Assets	
California Community Colleges	\$320	
University of California	\$426	
California State University	\$381	
Independent Colleges and Universities	\$732	
Private Career Colleges \$530		
*65 percent of qualified non-recipients are independent.		

•	Qualified Non-Recipients ool Segment
Colleg	84 - endent es and rsities 6,640 - Private Career Colleges 96,545 - California Community Colleges
Total: 136,677	

Typical Qualified Non-Recipient Age 27 Income \$22,399 GPA 2.89 Family Size 2.7

Qualified Non-Recipients by Gender		
Men	56,496	41%
Women	80,181	59%
Total	136,677	100%





California Student Aid Commission P.O. Box 419030 Rancho Cordova, CA 95741-9030 www.csac.ca.gov

The California Student Aid Commission is the state's principal provider of intersegmental statewide grant aid to postsecondary students. Founded in 1955 as the California State Scholarship Commission, the Commission's primary programmatic responsibilities include administration of the Cal Grant program, the Chafee Grant Program and several targeted state scholarship and loan assumption programs. The 15-member Commission also oversees the activities of its nonprofit student loan services auxiliary, EdFund.